Counseling and Psychological Services (CAPS)

Fiscal Year 2024 Impact Report

Christopher Leonard, PsyD, LP, Director

Mission

CegadPcgcaSece de accebeeaeae, a gad

CAPS Services Provided

- Number of individual appointments attended: FY24 a 5,899, c a 4.34% increase f FY23 a d e d d a a e a e ded a CAPS e e .
- Hours in group therapy: I FY24, de e 381.5 hours g , c a 28.02% decrease f FY23 (g e e ffe ed e e f ca ea).
- Number of students using services: FY24 ad 1129 c a 1.14% decrease f FY23 a d e d d a ee e ce a CAPS.
 - o Number of clients on a suicide specific treatment protocol: FY23 ad 88.
 - o **Number of student athletes served:** FY24 ad **48**, c c ed e 14 .
 - o Number of WSU Tech students served: FY24 ad 53.

Clinical Training/Applied Learning

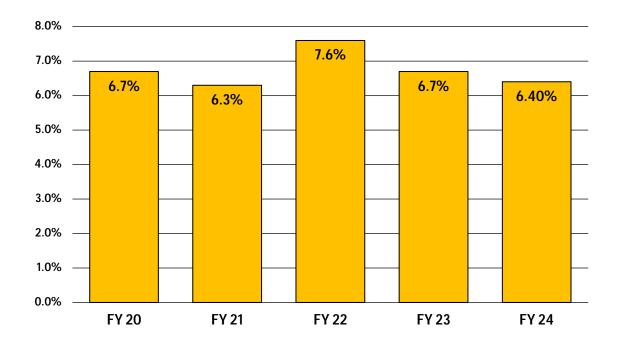
- CAPS c e de a ed a g e f b WSU de a d de f e e e D g e 2023-2024 acade c ea , **12 of our clinicians were in dedicated training positions.**
- De ea ed ea g ga, CAPS a bee ab e de acce e a ea e ce ca . **Our trainees provided 2,312 hours of clinical services in FY24**.
- CAPS has 13 dedicated training positions for FY24.

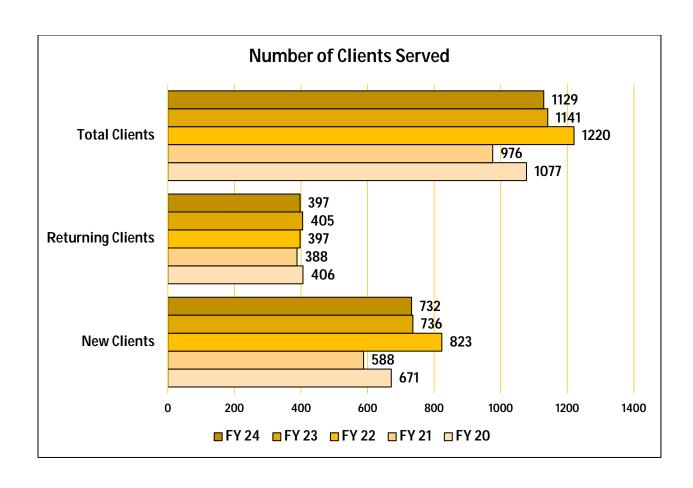
- o **75%** fe de d caed a e ae e e c e a WSU beca e f CAPS.
- o **94%** fe de doca ed a affa CAPS deda cee e.
- o **94%** fe de daaed a e dec edCAPS afed.
- o 94% fe de da e de CAPS fe eedede.
- G Sa fac S e (GSS) a de e ed be e c ec da a ea e c e a de e e ce g d geac e e e. **GSS for the spring 2024 had 13 responses**. Tee f e e d ca ed g e e f de a fac e e e e ce g e ce a CAPS.
 - o **92%** fe de fe ea e a CAPS ade e ecfc be e a /a be e.
 - o **77%** fe de d caed a eae e e ()-1.(a)5.7 e e PBIDIC DIRBA BIDIV D

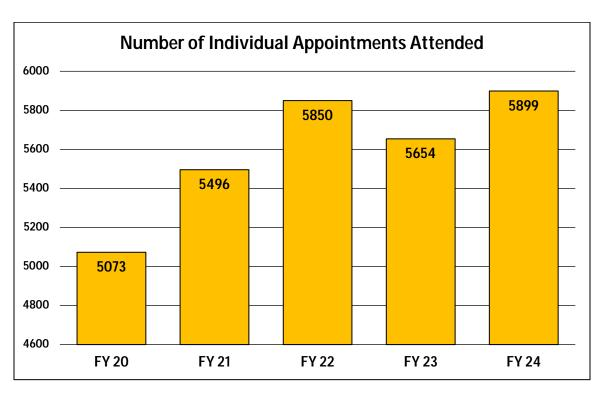
85-0.8

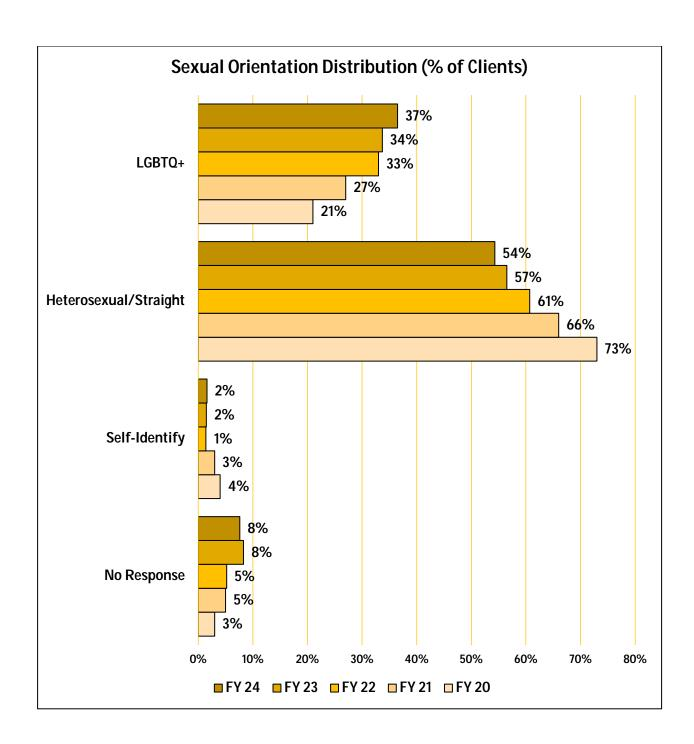
•

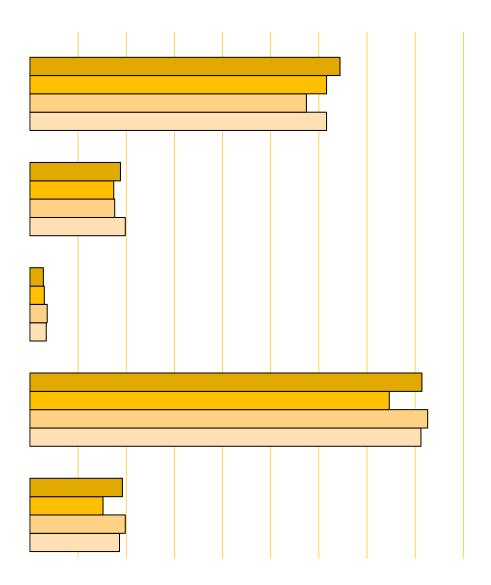
CAPS Past Five Fiscal Year Comparisons











1.3%:f007 T -23.185 -1.1433 🖾 341.2001 Tc -2